#### R-1630

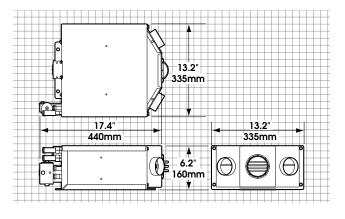
#### Heater/Air Conditioner/Defroster Unit

#### OFF-ROAD •CONSTRUCTION • INDUSTRIAL

The R-1630 combines powerful heating and cooling with the compact profile you need for tight spaces. It easily mounts under the seat or the package tray, and the louver and duct options let you direct air where you need it..



R-1630 SPE	CIFICATIONS
BTU'S	Heating - 27,000 BTU/hr @ 100 deg F (5.7kW @ 37.8 deg C) air temp rise Cooling - 17,000 BTU/hr @ with 36 deg F (9.7 kW with 2.2 deg C) refrigerant temp. and 80 deg (26.7 deg C) wet bulb entering air
AIR FLOW	265 CFM
WEIGHT	25 lbs. (11.3 kg)
CURRENT DRAW	17.8 amps @ 13.6 VDC 8.9 amps @ 27.2 VDC
MODELS	R-1630-1P (12 VDC ) R-1630-1-24P (24 VDC )



#### **OPTIONS:**

#### Louvers

Unit above is shown with optional louvers.



RD-3-10597-0P

Louvers & Ducts



RD-3-10478-0P

**Control Panels** (See also 71 Series, Control Panels)

71R5600 Three-speed motor switch - includes manual water valve control
71R5605 Three-speed motor switch - includes electronic water valve control
71R5122 Three-speed motor switch - includes A/C switch and electronic water valve

71R5605 Three-speed motor switch - includes electronic water valve control

R-1630 SYSTEM ORDERI	N G GUIDE	
	R12/R-134a	NOTES
UNITS	R-1630-1P R-1630-1-24P	12 VDC — Variable Thermostat 24 VDC — Variable Thermostat
CONDENSER	R-6160 - ROOF MOUNT 77R0650 - RADIATOR MOUNT	See Units Condensers section See 77 Section Condensers section
INSTALLATION KIT	78R1025 78R1027 78R1070	Rooftop Condenser ATCO version Front mount condenser E-Z Clip version Front mount condenser ATCO version
COMPRESSOR	See 75 Series Compressor section	
R134A CHARGE FITTING	75R5681 & 75R5688	Required with CCI and TECUMSEH applications.
CLUTCH TECUMSEH/CCI	See 75 Series Clutch section	
COMPRESSOR MOUNT KIT	See Compressor Mount Applications	
OPTIONS	Control Panel (See 71 Series, Control Pane	ls)



www.climatrans.com

.IMATRANS INC. Eastern Canada

#### OFF-ROAD

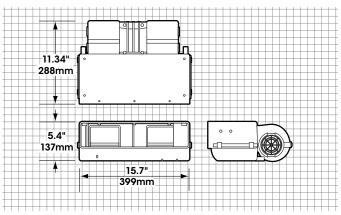
#### **R-2300**

#### Ductable Heater/Air Conditioner/Defroster Unit

#### **UNIVERSAL APPLICATIONS**

Perfect for lighter-duty vehicles, the versatile R-2300 mounts on the floor, ceiling, or under the dash and is available with optional louvers and air outlets for ducting.

R-2100 SPECIFICATIONS				
BTU'S	Heating — 32,070 BTU/Hr @ 100°F (9 kW @ 37.8°C) air temp. rise Cooling — 17,736 BTU/Hr @ 36°F (5.2 kW @ 2.2°C) refrigerant temp. and 80°F (26.7°C) wet bulb entering air			
WEIGHT	15 lbs. (6.8 kg)			
AIR FLOW	275 CFM (467 m3/h)			
CURRENT DRAW	12.2 amps @ 13.6 VDC (includes 4 amps for A/C clutch) 6.1 amps @ 27.2 VDC (includes 2 amps for A/C clutch)			



#### **OPTIONS:**







#### **Control Panels** (See also 71 Series, Control Panels)

For R-2300-0P & R-2300-0-24P	71R5815	Three-speed motor switch with A/C Switch		
For R-2300-1P & R-2300-1-24P	71R5821	Heater control - Three-speed motor switch with manual water valve control		
FUI N-2300-IF & N-2300-I-24F	71R5823	Heater control - Three-speed motor switch with electronic water valve control		
	71R5600	Three-speed motor switch - includes manual water valve control		
For R-2300-2P & R-2300-2-24P	71R5605	Three-speed motor switch - includes electronic water valve control		
	71R5122	Three-speed motor switch - includes A/C switch and electronic water valve		

R-2300 SYSTEM C	PRDERING GUIDE					
R12/R-134a	NOTES					
R-2300-0P R-2300-0-24P R-2300-1P R-2300-1-24P R-2300-2P R-2300-2-24P	A/C Only (12 VDC) A/C Only (24 VDC) Heater Only (12 VDC) Heater Only (24 VDC) Heater A/C (12 VDC) Heater A/C (24 VDC)					
CONDENSER		12 & 24 VDC, See 77 Series, Condenser Section				
INSTALLATION KIT	78R1027 / RD-5-11864-1P 78R1025	Refrigerant hose, fittings, drier, pressure switch, hardware / E-Z Clip version Refrigerant hose, fittings, drier, pressure switch, hardware / ATCO version				
COMPRESSOR	See 75 Series Compressor s	ection				
R134A CHARGE FITTIN	<b>G</b> 75R5681 & 75R5688	Required with CCI and TECUMSEH applications.				
CLUTCH TECUMSEH/CO	See 75 Series Clutch section	1				
COMPRESSOR MOUNT	KIT See Compressor Mount App	See Compressor Mount Applications section				

#### **R-2550**

#### Heater/Air Conditioner **RESCUE VEHICLES**

The R-2550 is specifically designed for ambulances and other lighter-duty vehicles with large interior spaces to heat and cool quickly.

R-2550 SPE	CIFICATIONS
BTU'S	Heating — 45,900 BTU/Hr @ 100°F (13.4 kW @ 37.8°C) air temp. rise Cooling — 35,600 BTU/Hr @ 36°F (10.4 kW @ 2.2°C) refrigerant temp. and 80°F (26.7°C) wet bulb entering air
AIR FLOW	390 CFM (662 m3/h)
WEIGHT	39 lbs. (17.7 kg)
CURRENT DRAW	22 amps @ 13.6 VDC (Heater/AC)
UNITS	R-2550-0P Heater/Air Conditioner (12 VDC)

#### **OPTIONS:**

**Control Panels** (See also 71 Series, Control Panels)

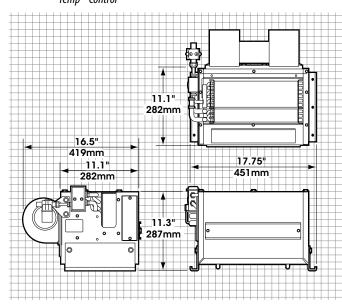
Three-speed motor switch - includes manual water valve control 71R5600

71R5605 Three-speed motor switch - includes electronic water valve control

71R5122 Three-speed motor switch - includes A/C switch and electronic

Automatic Temperature Control - 12 volt 71R5812

71R5212 Heater-A/C Control - Three-speed motor switch with Red Dot Twin Temp™ Control



#### R-4122

Sleeper Heater/ Air Conditioner Unit

COMMERCIA TRUCKS •

**INDUSTRIAL CABS • VANS** 

A high-performance heater-A/C unit for big interior spaces, the R-4122 helps keep the sleeper comfortable in any climate. Available with optional sleeper controls and a four-way air diffuser.

#### R-4122 SPECIFICATIONS

BTU'S	Heating — 30,573 BTU's/hr @ 100°F
	(8.9 kW @ 37.8°C) air temp. rise
	Cooling — 19,246 BTU's/hr with 36°F
	(5.6 kW with 2.2°C) refrigerant
	temp. and 80°F wet bulb entering air

**AIR FLOW** 283 CFM (481 m3/h) **WEIGHT** 28 lbs. (12.7kg) **MOTORS** Permanent magnet, three-speed

**CURRENT** 18 amps @ 13.6 VDC **DRAW** 9 amps @ 27.2 VDC

Heater/A/C UNITS R-4122-9P 12 VDC

#### **OPTIONS:**

Four-Way Air **Assembly** Diffuser (outlets are

2 5/16" dia) RD-3-7646-0P

**Plumbing Kit** RD-3-12465-0P

#### Sleeper Control

R-4122-9P - 71R5212 (thermostat with fan and mode switch)

Solenoid Valve, 24v 71R9004

#### Single Shaft, Single Speed Blower Motor

73R0404

**Control Panels** (See also 71 Series, Control Panels)

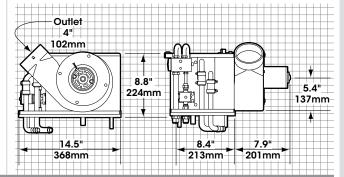
71R5600 Three-speed motor switch - includes manual water valve control

Three-speed motor switch - includes electronic water valve control 71R5605

71R5122 Three-speed motor switch - includes A/C switch electronic water valve

71R5812 Automatic Temperature Control - 12 volt

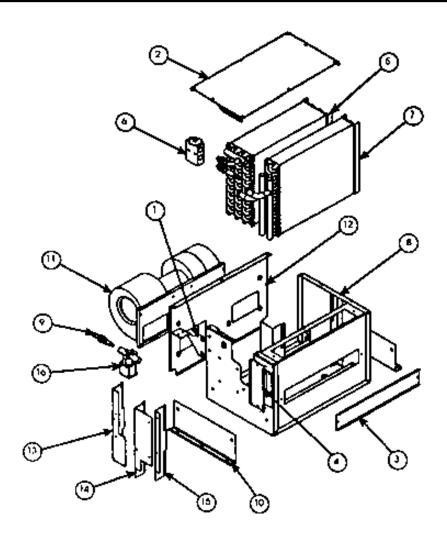
Heater-A/C Control - 3-speed motor switch, Red Dot Twin Temp™ Control 71R5212





# Heater-Air Conditioner Model R-2550

#### **SERVICE PARTS LIST**



ITEM	NOTE	PART NO.	DESCRIPTION	CAT NO	ITEM	NOTE	PART NO.	DESCRIPTION	CAT. NO
1		RD-3-9176-1	BRKT ATTACH., SOLENOID		9		RD-3-3321-0	INLET TUBE ASSY #6	
2		RD-3-9175-1	COVER		10		RD-3-9174-1	LEG- MOUNTING	
3		RD-3-9180-1	COVER - OUTLET, AIR		11		RD-5-9051-0	MOTOR BLOWER ASSY.	
4		RD-3-9276-1	COVER - OUTLET, AIR		12		RD-3-9173-2	PANEL ASSY BLOWER	
5		RD-2-3398-0	EVAPORATOR ASSY.		13		RD-3-9196-1	RETAINER- HEADER	
6		RD-5-6868-0	EXPANSION VALVE	70R 8300	14		RD-3-9177-1	RETAINER- HEADER, TOP	
7		RD-1-1748-0	HEATER CORE ASSY.		15		RD-3-9277-0	RETAINER- HEADER, TOP	
8		RD-3-9197-0	HOUSING - ASSY.		16		RD-3-7844-0	SOLENOID ASSY.	

Red Dot Corporation PO Box 88790, Seattle, WA 98138 (425) 251-6897 Fax (425) 251-3934

#### **R-270**

#### **Auxiliary Heater**

#### **RV • TRUCKS**

The R-270 is a compact heater with three optional "snap-in" outlets so you can direct the air to where you need it.

#### **R-270 SPECIFICATIONS** BTU'S Heating - 15,000 BTU/hr @ 100°F air temp. rise (4.4 kW @ 34.8°C) **AIR FLOW** 140 CFM (237 m3/h) **WEIGHT** 7 lbs. (3 kg) **MOTORS** One 12 VDC (2 speed) **CURRENT** 7.7 amps @ 13.6 VDC **DRAW** 3.8 amps @ 27.2 VDC R-270-0P (12 VDC) UNITS R-270-0-24P (24 VDC)

#### **OPTIONS:**

**Snap In Outlets** 

Straight 2 1/4" Hose Outlet 72R4532

Louvered Outlet 72R3157





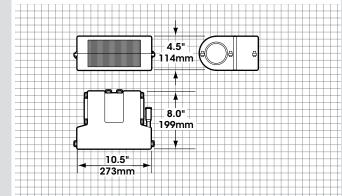
Installation Kit

RD-1-1654-0P

Control Panel

71R5819 Heater control -

Two-speed motor switch with manual water valve control



#### R-290

#### **Auxiliary Heater (Single Blower)**

The R-290 is a compact, high-velocity heater with a single three-speed blower motor. A defrost hose adapter is available for ducting air.

R-290 SPECIFICATIONS					
BTU'S		20,000 BTU/Hr @ 150°F (kw 5.86 @ 65.6°C) air temp. rise			
AIR FLOW		220 CFM (373 m <sup>3</sup>	r/h)		
WEIGHT		7 lbs. (3 kg)			
CURRENT DRAW		4.3 amps @ 13.6 VDC (high speed) 2.7 amps @ 27.2 VDC (high speed)			
MODELS		R-290-0P R-290-0-24P R-290-1-24P R-290-4P R-290-4-24P	(12 VDC), 5/8 fitting rear exit (24 VDC), 5/8 fitting rear exit (24 VDC), 3/4 fitting rear exit (12 VDC), 5/8 fitting floor exit (24 VDC), 5/8 fitting floor exit		

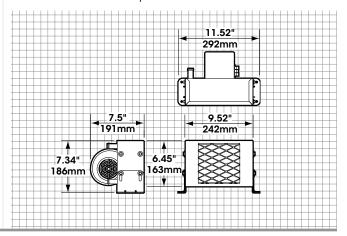


#### **OPTIONS:**

Defrost Hose Outlet Adapter	Switch	Knob
3 1/2" RD-1-0639-0P	71R1150	71R4050

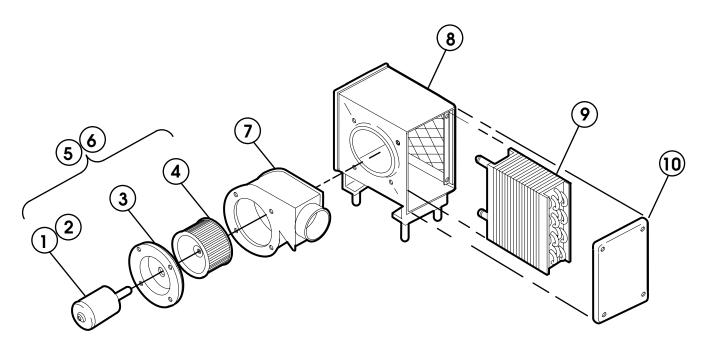
#### Control Panel

71R5821 Heater control – Three-speed motor switch with manual water valve control 71R5823 Heater control – Three-speed motor switch with electronic water valve control



LS = Limited to stock on hand

#### **SERVICE PARTS LIST**



ITEM	NOTE	PART NO.	DESCRIPTION	CAT. NO.	ITEM	NOTE	PART NO.	DESCRIPTION	CAT. NO.
1 2 3 4 5		RD3106-18-24 RD4101-4 RD-3106-14	MOTOR BLOWER - 12V MOTOR BLOWER - 24V MOTOR MOUNT BLOWER WHEEL MOTOR BLOWER ASSY-12V	73R 0202 73R 0204	-		RD-3-3739-0 RD-3-3169-5 RD-1-0335-0 RD-1-0333-4 RD-3-2624-1	BLOWER HOUSING ASSY	

#### **APPLICATION**

Truck Sleeper Cabs Marine\* Recreational Vehicles

This heater is small and compact and designed to compliment an existing heater as a defroster or to provide a primary heat source for small cabs where defrosters are not required.
\*With Fresh Water Cooling Only

#### **ORDERING INFORMATION**

ORDER BY MODEL NUMBER **R-3911H**FOR 24 VOLT APPLICATIONS ADD **-24** TO MODEL NUMBER

Additional cost items required for installation:

- 1. Single Speed Switch or RD-32001-1 Control Switch.
- 2. 5/8" Heater Hose and Clamps.
- 3. Water Valve
- 4. 3" Defrost Hose and Outlet Louvers

**RED DOT CORPORATION** P.O. BOX 58270 Seattle, WA 98188 (253) 575-3840

RD-3-5393-0 (REV A)

PRINTED ON RECYCLED PAPER

#### **R-3540 HEATERS**

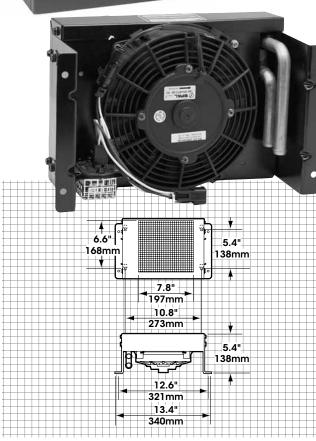
#### **Auxiliary Heater**

#### CRASH/FIRE/RESCUE • VAN • BUS

Designed for small spaces, the R-3540 delivers high capacity for its size. With a pancake fan design, this unit is quiet and moves close to 200 CFM of air. It has versatile mounting (flat or horizontal) and a resistor for variable speed control.

R-3540 SPECIFICATIONS				
BTU'S	22,970 BTU's/hr @ 180°F (kw 6.73 @ 82.6°C) air temp. rise			
AIR FLOW	194 CFM (330 m3/h)			
WEIGHT	10 lbs. (4.5 kg)			
CURRENT DRAW	4.8 amps @ 13.6 VDC			
UNITS	R-3540-2P (12 VDC)			





#### R-4013H

Heater/Defroster

#### CONSTRUCTION • MINING • AGRICULTURE • INDUSTRIAL



The R-4013H is a compact, versatile, and high-output heater/defroster. Like other Red Dot heaters, the tube and fin coil design allows mounting in any position. A diversion door can be manually or cable-actuated to control defrost and heat output. An optional adapter to the heat outlet turns the R-4013 into a dual defroster or multi-compartment heater.

R-4013H S	R-4013H SPECIFICATIONS				
BTU'S	Heating — 20,000 BTU/hr @ 100°F (5.7 kW @ 37.8°C) air temp. rise				
AIR FLOW	185 CFM (314 m3/h)				
WEIGHT	15.7 lbs. (7.1 kg)				
CURRENT DRAW	11 amps @ 13.6 VDC, 5.5 amps @ 27.2 VDC				
UNITS	R-4013HP (12 VDC) For 24 volt see R-6130 (right)				

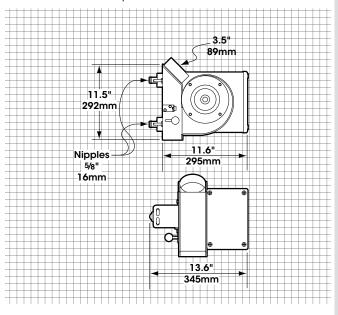
#### **OPTIONS:**

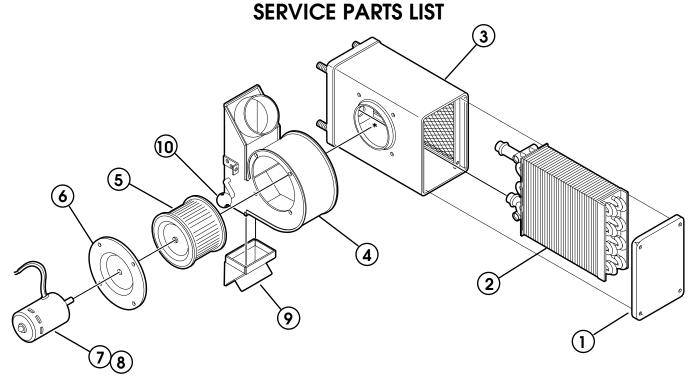
Heater Hose	3 ½" Defrost
<sup>5</sup> /8" <b>- 50</b> '	Adapter
78R0100	72R3550



#### **Control Panel**

71R5819 Heater control - Two-speed motor switch with manual water valve control





ITEM	NOTE	PART NO.	DESCRIPTION	CAT. NO.	ITEM	NOTE	PART NO.	DESCRIPTION	CAT. NO.
1 2 3 4 5		RD-3-2624-1 RD-1-0147-2 RD-1-0453-0 RD-1-0455-0 RD-3106-9	COVER ASSY HEATER CORE HOUSING ASSY BLOWER PLENUM ASSY BLOWER WHEEL	73R 6050	6 7 8 9 10	A	RD-4101-4 RD-3106-13 RD-3106-13-24 RD-3187-0 RD-4120-0	MOTOR MOUNT MOTOR (12V) MOTOR (24V) 2ND HOSE ADAPTER KNOB	73R 0602 73R 0604 71R 4100

A. OPTIONAL - ORDER SEPARATELY

#### **APPLICATION**

Marine Construction & Industrial Recreational

This unit was designed as a versatile package to meet increasing demands for heating and defrosting in the above equipment, also for an additional source of heat to completement existing heaters and defrosters.

NOTE: None of these heaters are designed for other than fresh water application.

#### **ORDERING INFORMATION**

ORDER BY MODEL NUMBER R-4013-0 FOR 24 VOLT APPLICATION ADD -24 TO MODEL NUMBER.

Additional cost items required for complete system:

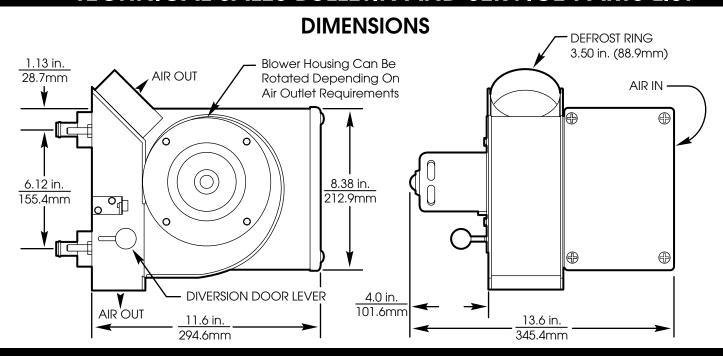
- 1. Two speed fan switch.
- 2. 5/8" heater hose and clamps.
- 3. Water valve.
- 4. 31/2" defrost hose and outlet louvers.
- 5. 2nd hose adapter (optional) RD-3187-0

**RED DOT CORPORATION** P.O. Box 58270 Seattle, WA 98138 (253) 575-3840 **RD-5-7113-0 (REV A)** PRINTED ON RECYCLED PAPER



# Red Dot Heater-Defroster R-4013 Series

#### **TECHNICAL SALES BULLETIN AND SERVICE PARTS LIST**



#### **SPECIFICATIONS**

BTU's Per Hour: 20,000 BTU/Hr @ 100°F Air Temperature Rise

**Air Flow:** 185 C.F.M.

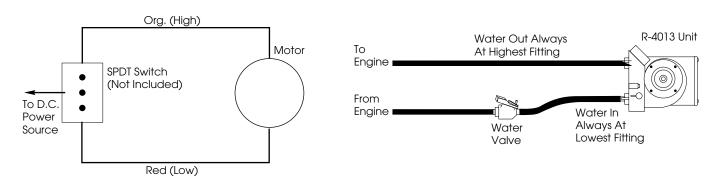
Current Draw: 11 Amps @ 13.6 Volts

Weight: 15.7 Lbs.

#### ELECTRICAL SCHEMATIC

#### **SCHEMATICS**

#### PLUMBING SCHEMATIC



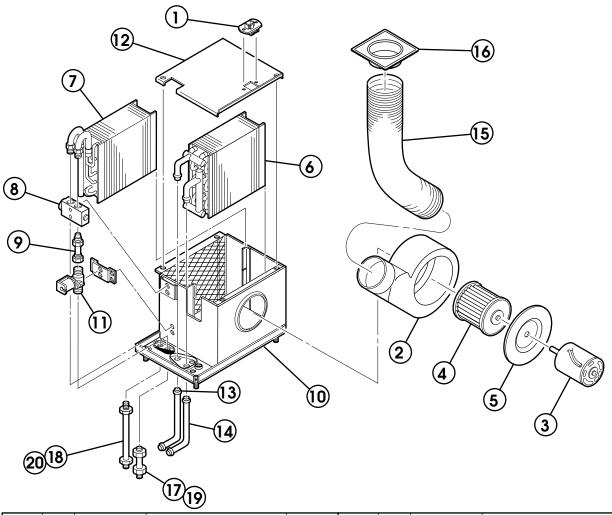
NOTE: Motor internally grounded.



# Sleeper Heater-Air Conditioner/ Heater Only

#### SERVICE PARTS LIST AND ELECTRICAL SCHEMATIC

#### **SERVICE PARTS LIST**



ITEM	NOTE	PART NO.	DESCRIPTION	CAT. NO.	ITEM	NOTE	PART NO.	DESCRIPTION	CAT. NO.
1 2 3 4 5 6 7 8 9	A	RD-5-3647-0 RD-3-4009-0 RD-5-6315-0 RD-5-5601-0 RD-3-4066-0 RD-1-0665-0 RD-2-1590-0 RD-4157-0 RD-3-3321-0 RD-3-4072-0	RESISTOR BLOWER HOUSING ASSY MOTOR - 12V BLOWER WHEEL MOTOR MOUNT HEATER CORE ASSY EVAPORATOR ASSY EXPANSION VALVE TUBE ASSY - INLET HOUSING ASSY	71R 1450 73R 0962 73R 6370 76R 2450 76R 6140 71R 8300	12 13 14 15 16 17	CCD	RD-3-4052-0 RD-1-0662-2 RD-1-0662-0 RD-5-3927-30 RD-3-1566-2 RD-3-5395-0 RD-3-5964-0 RD-3-5979-0	SOLENOID COVER ASSY TUBE - OUTLET, 5/8"-5/8" TUBE - INLET, 5/8"-5/8" DEFROST HOSE - 4" AIR OUTLET ASSY INLET TUBE ASSY #6 OUTLET TUBE ASSY #6 OUTLET TUBE ASSY #6 OUTLET TUBE ASSY #10	71R 9002 70R 7170

A. HEATER - A/C COMBO ONLY B. NOT SHOWN AND PURCHASED SEPARATELY - RD-3-3751-1 ELECTRONIC SLEEPER CONTROL OR RD-3-1359-8 ELECTRO-MECHANICAL CONTROL. FOR HEATER ONLY USE RD-3-1359-7 ELECTRO-MECHANICAL CONTROL. C. RD-4122-0 & -2 ONLY D. RD-4122-3 & -4 ONLY

# Model R-4122 Series

PD-3-4742-0 (PEV A) FOR REFERENCE ONLY SUBJECT TO CHANGE WITHOUT NOTICE

#### **ON-ROAD**

#### **R-5040 BACKWALL**

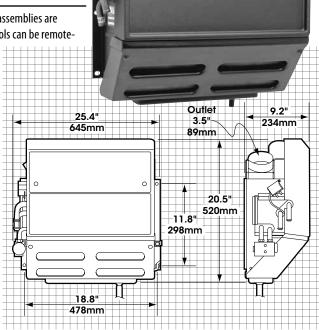
**Heater with Air Conditioner Option** 

RV • ARMORED CARS • RESCUE VEHICLES • LARGE CABS

At 425 CFM, the R-5040 is built to heat and cool high-volume interiors. The blower assemblies are easily accessible so the installer can duct the air to where it's needed, and the controls can be remote-

mounted for the convenience of the operator.

R-5040 SPE	CIFICATIONS
BTU'S	Heating — 48,000 BTU/hr @ 100°F (14 kW @ 37°C) air temp. rise Cooling — 32,000 BTU/hr with 36°F (9.4 kW with 2.2°C) refrigerant temp. and 80°F (26.7°C)
AIR FLOW	425 CFM (722 m3/h)
WEIGHT	Heater – 30 lbs. (14 kg) Heater-A/C – 39 lbs. (18 kg)
MOTOR	Two three-speed
CURRENT DRAW	27 amps @ 13.6 VDC (includes 4 amps for A/C clutch); 14.5 amps @ 27.2 VDC (including 2 amps for A/C clutch)



	R12/R-134a	NOTES	
UNITS	R-5040-0P	12 VDC Heater	
	R-5040-2P	24 VDC Heater	
	R-5040-4P	12 VDC Heater/Air Condition	oner
	R-5040-6P	24 VDC Heater/Air Condition	oner
CONDENSER	77R0700 - Radiator mount	See 77 Series Condensers section	
	R-9730 - Remote mount	See Units Condensers sect	ion
INSTALLATION KIT	78R1025	Rooftop Condenser	ATCO version
	78R1027	Front mount condenser	E-Z Clip version
	78R1070	Front mount condenser	ATCO version
	78R1077	Rooftop Condenser	E-Z Clip version
COMPRESSOR	See 75 Series Compressor section		
R134A CHARGE FITTING	75R5681 & 75R5688	Required with CCI and TEC	UMSEH applications.
CLUTCH TECUMSEH/CCI	See 75 Series Clutch section		
COMPRESSOR MOUNT KIT	See Compressor Mount Applications section	1	

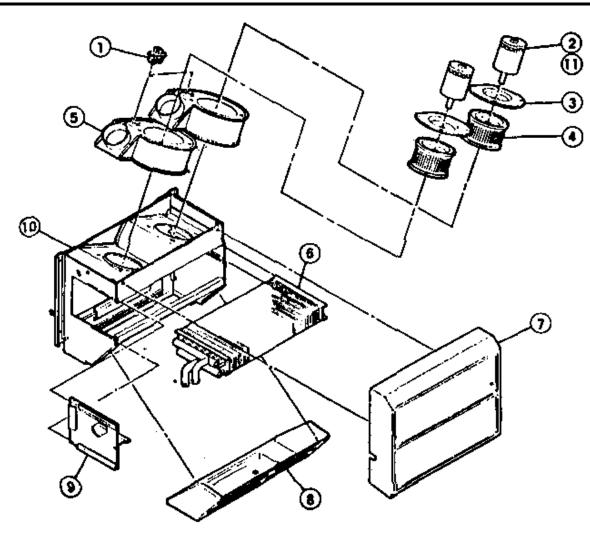
#### **OPTIONS:** *Control Panels* (See also 71 Series, Control Panels)

R-5040-0P	71R5821	Heater control - Three-speed motor switch with manual water valve control
R-5040-2P	71R5823	Heater control - Three-speed motor switch with electronic water valve control
R-5040-4P	71R5600	Three-speed motor switch - includes manual water valve control
	71R5605	Three-speed motor switch - includes electronic water valve control
	71R5122	Three-speed motor switch - includes A/C switch and electronic water valve
	71R5812	Automatic Temperature Control - 12 volt
R-5040-6P	71R5600	Three-speed motor switch - includes manual water valve control
	71R5605	Three-speed motor switch - includes electronic water valve control
	71R5122	Three-speed motor switch - includes A/C switch and electronic water valve
	71R5814	Automatic Temperature Control - 24 volt



# Heater Models R-5040-0 & R-5040-2

#### **SERVICE PARTS LIST**



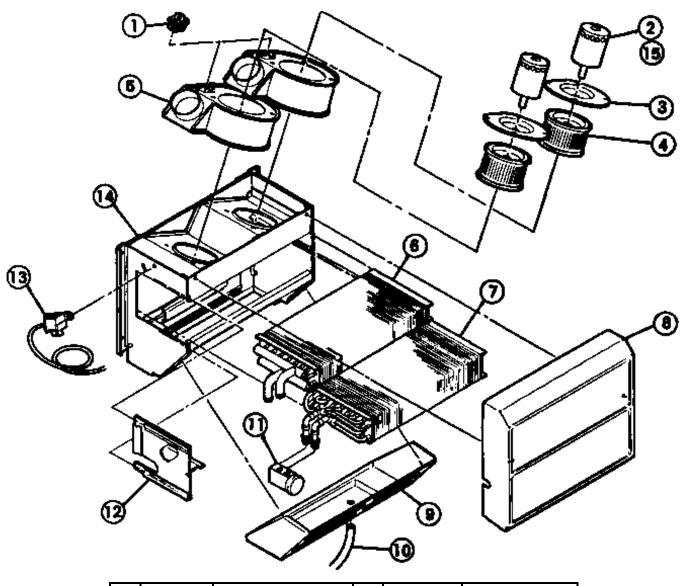
ITEM	PART NO	DESCRIPTION	ITEM	PART NO.	DESCRIPTION
1	RD-5-3647-0	RESISTOR (2 REQ.)	7	RD-3-2415-2	CORE COVER
2	RD-5-3753-0	MOTOR (2 REQ.)	8	RD-3205-29	AIR INTAKE COVER ASSY.
3	RD-4101-6	MOTOR MOUNT (2 REQ.)	9	RD-3-2652-1	CORE COVER ASSY.
4	RD-3106-110	BLOWER WHEEL (2 REQ.)	10	RD-3-2649-0	HOUSING ASSY.
5	RD-3-2220-0	BLOWER ASSY. (2 REQ)	*11	RD-5-3751-24	MOTOR - 24V (2)
6	RD-1-0325-0	HEATER CORE	* 12	RD-5-3948-0	LABEL - 24V

<sup>\*</sup>ITEMS 11 & 12 USED ON MODEL R-5040-2 ONLY



# Heater – Air Conditioner Models R-5040-4 & R-5040-6

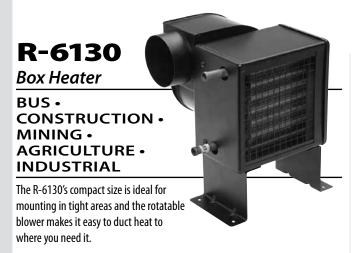
#### **SERVICE PARTS LIST**



ITEM	PART NO.	DESCRIPTION	ITEM	PART NO.	DESCRIPTION
1	RD-5-3647-0	RESISTOR (2 REQ.)	9	RD-3205-29	AIR INTAKE COVER
2	RD-5-3753-0	MOTOR (2 REQ.)	10	RD-5-3550-12	DRAIN HOSE
3	RD-4101-6	MOTOR MOUNT (2 REQ.)	11	RD-4157-0	EXPANSION VALVE
4	RD-3106-10	BLOWER WHEEL (2 REQ.)	12	R-3-2652-0	CORE COVER ASSY.
5	RD-3-2220-0	BLOWER ASSY. (2 REQ.)	13	RD-5-4531-24	THERMOSTAT
6	RD-1-0325-0	HEATER CORE	14	RD-3-2649-0	HOUSING ASSY.
7	RD-2-1370-0	EVAPORATOR COIL	*15	RD-5-3751-24	MOTOR -24V (2)
8	RD-3-2415-2	CORE COVER	*16	RD-5-3948-0	LABEL-24V

<sup>\*</sup> ITEMS 15 & 16 USED ON MODEL R-5040-6 ONLY

Red Dot Corporation PO Box 88790, Seattle, WA 98138 (425) 251-6897 Fax (425) 251-3934

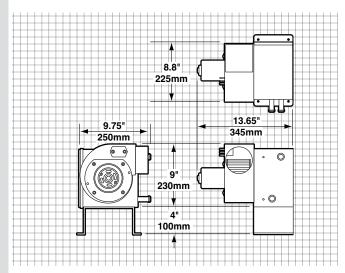


R-6130 SPE	CIFICATIONS
BTU'S	Heating — 28,100 BTU's/hr @ 180°F (8.2 kW @ 37.8°C) air temp. rise
AIR FLOW	283 CFM (481 m3/h)
WEIGHT	12 lbs. (12.7kg)
MOTORS	Permanent magnet, three-speed
CURRENT DRAW	17 amps @ 13.6 VDC 8 amps @ 27.2 VDC
UNITS	R-6130-1P (12 VDC) R-6130-0P (24 VDC)

#### **OPTIONS:**

#### Control Panel

71R5819 Heater control - Two-speed motor switch with manual water valve control



#### OFF-ROAD

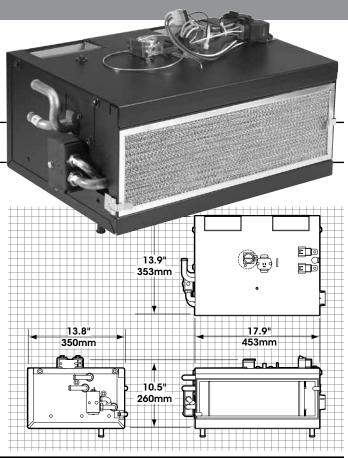
#### **R-9520 Floor**

Heater/Air Conditioner with Reversible Cores

### CONSTRUCTION • MINING • AGRICULTURE

Our R-9520 is a powerful floor-mounted heater/air conditioner for heavy-duty and off-highway equipment cabs. Plenum options let you duct or direct air where you need it, and a variety of remote-mounted controls are available to complete the installation. A plastic trim kit is available with the louvered plenum assembly for an integrated look.

R-9520 SPE	CIFICATIONS
BTU'S	Heating — 31,600 BTU/Hr @ 100°F (9.3 kW @ 37.8°C) air temp. rise, Cooling — 33,070 BTU/hr with 36°F (9.7 kW with 2.2°C) refrigerant temp. and 80°F (26.7°C) wet bulb entering air
AIR FLOW	430 CFM (730 m3/h)
WEIGHT	41 lbs. (19 kg)
MOTOR	One three-speed; vented; permanent magnet
CURRENT DRAW	11.2 amps @ 27.2 VDC (includes 2 amps for A/C clutch)



R-9520 SYSTEM ORDERING GUIDE					
	R12/R-134a	NOTES			
UNITS	R-9520-0P R-9520-0-24P	12 VDC - Heater / Air Conditioner 24 VDC - Heater / Air Conditioner			
CONDENSER	77R7100 - Radiator Mount R-9725-1P - Remote Mount R-9725-1-24P - Remote Mount	See 77 Series Condensers section 12 VDC - See Units Condensers section 24 VDC - See Units Condensers section			
GENERAL PURPOSE INSTALLATION KIT	78R1705 78R1025 78R1027	Remote Mount Rooftop Condenser Front mount condenser	ATCO version ATCO version E-Z Clip version		
COMPRESSOR	See 75 Series Compressor section				
R134A CHARGE FITTING	75R5681 & 75R5688	Required with CCI and TECUI	MSEH applications.		
CLUTCH TECUMSEH/CCI	See 75 Series Clutch section				
COMPRESSOR MOUNT KIT	See Compressor Mount Applications section				

#### **OPTIONS:**




**Louvered Plenum Assembly** *RD-3-10111-0P* 



**Ductable Plenum Assembly** RD-3-10112-0P

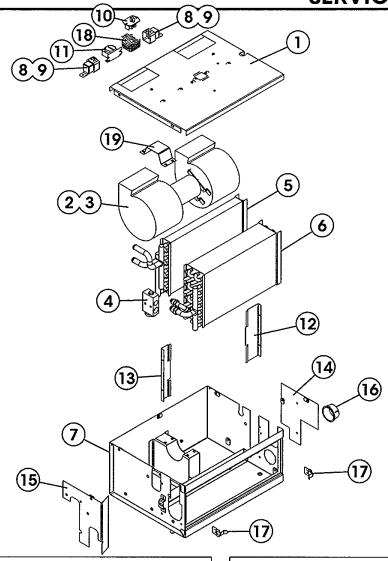
#### **Control Panels** (See also 71 Series, Control Panels)

R-9520-0P	71R5600	Three-speed motor switch - includes manual water valve control	
	71R5605	Three-speed motor switch - includes electronic water valve control	
	71R5122	Three-speed motor switch - includes A/C switch and electronic water valve	
	71R5812	Automatic Temperature Control - 12 volt	
R-9520-0-24P	71R5600	Three-speed motor switch - includes manual water valve control	
	71R5605	Three-speed motor switch - includes electronic water valve control	
	71R5122	Three-speed motor switch - includes A/C switch and electronic water valve	
	71R5814	Automatic Temperature Control - 24 volt	



# Heater-Air Conditioner Model R-9520

#### **SERVICE PARTS LIST**



ITEM	NOTE	PART NO.	DESCRIPTION	CAT. NO.
1		RD-3-8928-0	Cover Assembly - Housing	
2		RD-3-7383-0	Motor Blower Assembly - 12v	
3		RD-3-7383-1	Motor Blower Assembly - 24v	
4		RD-5-7015-0	Expansion Valve	71R8320
5		RD-1-2006-0	Heater Core Assembly	
6		RD-2-3070-0	Evaporator Core Assembly	
7		RD-3-8942-0	Housing Assembly	
8		RD-5-6690-0	Relay – 12v, Metri-Pac	71R1902
9		RD-5-6693-0	Relay – 24v, Metri-Pac	71R1904
10		RD-5-3647-0	Resistor – Speed Control	71R1450

ITEMNO	TE	PART NO.	DESCRIPTION	CAT. NO.
11		RD-5-4531-24	Thermostat	71R3200
12		RD-3-7696-0	Retainer – Core & Evaporator	
13		RD-3-9884-0	Retainer – Core & Evaporator	
14		RD-3-7697-0	Cover Assembly - Reversed Pla	umbing
15		RD-3-8934-0	Cover - Plumbing	v
16		RD-5-4487-0	Adapter – Hose, 2" Diameter	
17		RD-5-6239-0	Snap Fastener	
18		RD-3-8113-0	Guard - Resistor	
19		RD-3-3174-0	Retainer - Motor	
20 A		RD-5-8076-0	Air Filter	

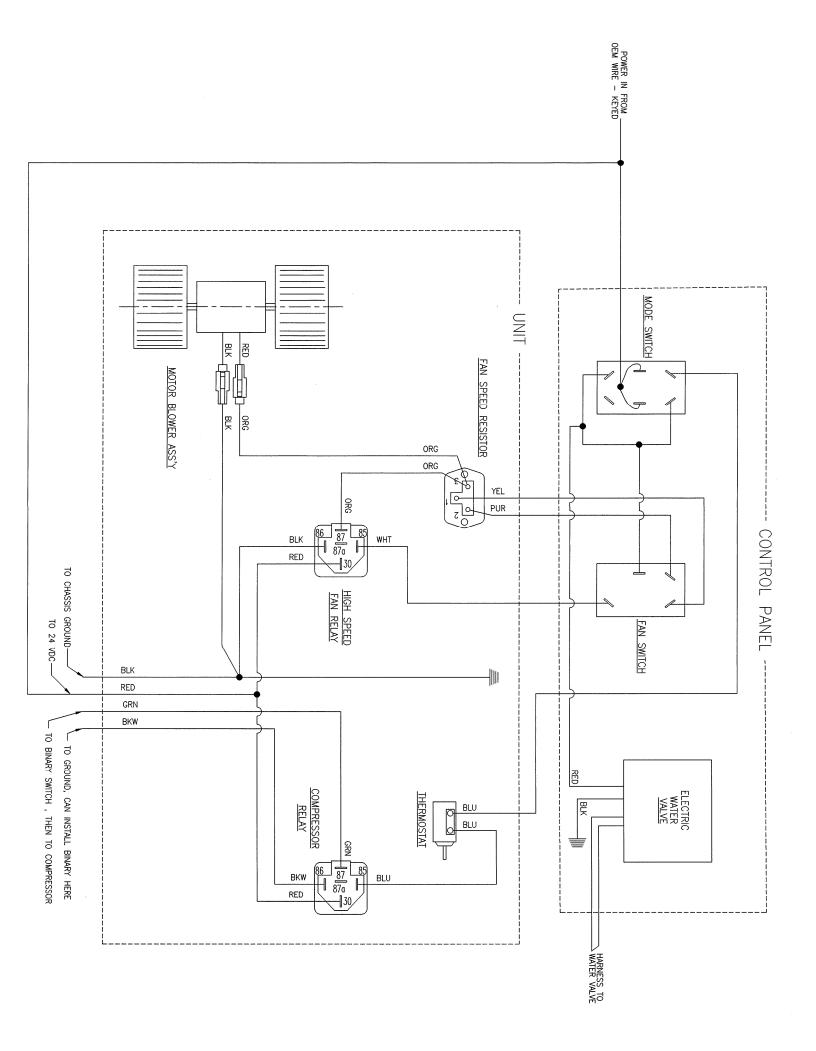
NOTES: A= Not shown

#### **RED DOT CORPORATION**

P.O.Box 88790 Seattle, WA 98138 (206) 575-3840 fax (206) 574-6659

RD-3-11163-0 (REV - )

FOR REFERENCE ONLY. SUBJECT TO CHANGE WITHOUT NOTICE



#### ON-ROAD

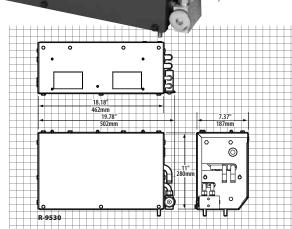
#### **R-9530 Floor**

Heater/Air Conditioner Unit

## OFF-ROAD • CONSTRUCTION • INDUSTRIAL

The R-9530 wall-mounted unit is a compact, modular blower/heat exchanger package that can accommodate a range of inlet and outlet plenums. Available as a heater-A/C combination or A/C-only.

R-9730 SPECIFICATIONS				
BTU'S		Cooling - 24,500 BTU/Hr Heating - 33,000 BTU/Hr		
AIR FLOW	405 CFM (688	405 CFM (688 m³/h)		
WEIGHT	R-9530-0 R-9530-1	20 lbs. (9 kg) 25 lbs. (11 kg)		
CURRENT DRAW	•	19.9 amps at 13.5 VDC 10.9 amps at 27 VDC		



# OPTIONS: RD-3-17279-0P RD-3-17277-0P RD-3-17279-0P

R-9530 SYSTEM ORDERI	NG GUIDE		
	R-134a	NOTES	
UNITS	R-9530-0P R-9530-0-24P R-9530-1P R-9530-1-24P	12 VDC - Air Conditioner Only 24 VDC - Air Conditioner Only 12 VDC - Heater / Air Conditioner 24 VDC - Heater / Air Conditioner	
CONDENSER	77R7100 - Radiator Mount R-9725-1P - Remote Mount R-9725-1-24P - Remote Mount	See 77 Series Condensers section 12 VDC - See Units Condensers section 24 VDC - See Units Condensers section	
GENERAL PURPOSE INSTALLATION KIT	78R1705 78R1025 78R1027	Remote Mount Rooftop Condenser Front mount condenser	ATCO version ATCO version E-Z Clip version
COMPRESSOR	See 75 Series Compressor section		
R134A CHARGE FITTING	75R5681 & 75R5688 Required with CCI and TECUMSEH applications.		MSEH applications.
CLUTCH TECUMSEH/CCI	See 75 Series Clutch section		
COMPRESSOR MOUNT KIT	See Compressor Mount Applications section	on	